Anne Arundel County Office of Emergency Management





Winter Weather Preparedness



Anne Arundel County Office of Emergency Management (OEM)



Mission: Assure that County Government and the general public are prepared for emergencies

Manage the County's response to major emergencies

Coordinate with County, State, and Federal entities and maintain partnerships with other jurisdictions

OEM Units:

- Planning and Operations
- Training, Exercise, and Evaluation
- Communications and Outreach
- Special Projects

We work with the whole community:

- Business and Industry
- Community and Civic Associations
- Faith Based Organizations
- Nonprofit Organizations
- Schools
- Volunteer Organizations



Preeti Emrick Director

















Be Informed: Know the Hazards



POTENTIAL HAZARDS TO YOUR COMMUNITY

Fire

Severe Weather

Medical Incidents

Epidemic

Accidents

Criminal Activity

Active Assailant

Cyber Attack Utility Failure Hazardous Materials

"ALL-HAZARDS PREPAREDNESS"

If you prepare well for a likely worst case ...like a major hurricane... you are prepared for almost any emergency

POTENTIAL HAZARDS TO OUR COUNTY		
NATURAL HAZARDS	MAN-MADE HAZARDS	
	INTENTIONAL	TECHNOLOGICAL
Earthquake Epidemic/Pandemic Flood Hurricane/Tropical Storm Severe Thunderstorm Severe Winter Storm Tornado/Wind Storm Wildfires	Active Assailant/Terrorist Biological or Chemical Attack Civil Unrest Cyberattack Explosion, Bombing Infrastructure Sabotage Nuclear Explosion Radiological Attack	Hazardous Materials Infrastructure Failure Major Structural Fire Nuclear Facilities Accident Transportation Hazards Utility Disruption

DOTENTIAL MAZADDS TO OUR COUNTY



Be Informed: Severe Winter Weather Hazards



- Nor' Easters
- Extreme Cold
- Snow Storms
- Blizzards
- Ice Storms



More info here

WMAR TV2





Be Informed: Alert Anne Arundel

Sign up to receive alerts from the County about emergency situations such as:

- Hazardous weather
- Security alerts
- Hazardous chemical spill or release
- Missing persons
- Evacuations
- Shelter-In-Place instructions
- Water system issues

Receive alerts to landline phones, cellphones (voice and text), and/or email in English, Spanish, or other languages.

Visit <u>alertannearundel.civicready.com</u> call 410-222-0600 or scan the QR code below!









Be Informed: OEM Social Media













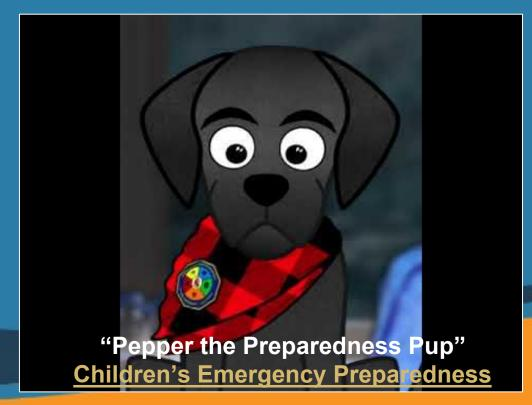



















Make a Plan: Avoid Winter Health Hazards



- ☐ Limit exposure to extreme cold/wind avoid hypothermia
- □ Avoid getting wet when the temperatures drop, especially if windy
- ☐ Dress in layers. Wear a warm hat and gloves.
- ☐ Wear waterproof boots or shoes
- ☐ Drink plenty of water. Avoid alcohol, nicotine, caffeine
- ☐ Avoid icy steps and sidewalks
- ☐ Be especially careful exiting vehicles
- □ Practice fire safety at home
- ☐ Get a flu shot and Covid booster



Learn more here



Make a Family Plan



□ Plan together as a family or neighborhood

Transportation

- ☐ Understand your family, work, school emergency plans
- □ Identify special considerations for your family:
 Infants, older adults, access & functional needs, chronic illness
 Prescription medications and special medical equipment
 Home healthcare services may be interrupted
 Supplemental oxygen
 Urgent medical appointments

https://www.ready.gov/plan



- □ Talk about what you would do if directed to <u>SHELTER-IN-PLACE</u> or <u>EVACUATE</u>
- ☐ Share and practice your emergency plan with your family and update it as needed



Make a Communications Plan

Write down critical contact information

Have an extra cell charger and a power bank

Identify who you would you notify that you are safe after an emergency

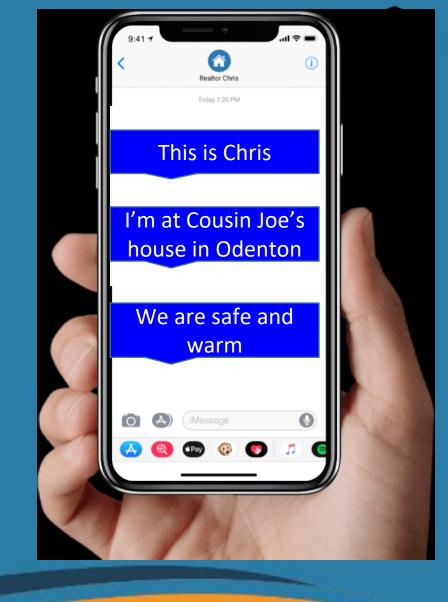
Designate an out of area "Family Switchboard Operator" that can relay information about your safety to others

Text messages (SMS) often get through when voice calls fail

Determine how you will communicate if you lose cell service or internet

Select an emergency meeting place

Learn more here





Make a Plan: Evacuation Considerations



In a winter storm warning, consider voluntary evacuation if you

- Live alone and have a disability or chronic illness
- Have insufficient heating
- Use electrically-powered lifesaving equipment and have no generator

Considerations for residents with special needs:

- Specialized medications, treatments, oxygen
- Medical, mobility, or assistive devices
- Caregiver assistance
- Service animals
- Timing
- Packing
- Transportation and driver
- Destination and route
- Will pets be accepted



https://www.ready.gov/evacuation





County Warming Centers





SENIOR ACTIVITY CENTERS

www.aacounty.org/warm

Need Shelter? Crisis Warmline 410-768-5522

PUBLIC LIBRARIES



DISTRICT POLICE STATIONS



Build a Shelter-in-Place Kit



- ✓ Water: One gallon of water per person per day for at least three days
- ✓ Food: At least a three-day supply of non-perishable food (include pets).
- ✓ Baby formula and diapers, if applicable
- ✓ Battery-powered or hand-crank radio with extra batteries
- ✓ Cell phone with charger, power bank
- ✓ Flashlight or headlamp with extra batteries per person
- ✓ Family First Aid Kit
- ✓ Prescription Medicine and medical devices (glasses, hearing aids, etc)
- ✓ Personal hygiene items, moist towelettes, garbage bags
- ✓ Photo identification; Important family documents in waterproof bag
- ✓ Whistle to signal for help
- ✓ Manual can opener for canned food
- Extra blankets
- ✓ Wrench or pliers to turn off utilities, if required
- Cash or Travelers Checks

https://www.ready.gov/kit

GOAL: BECOME SELF-SUFFICIENT FOR AT LEAST THREE DAYS



Build a little at a time Share expenses with a friend or neighbor



Personal "Go Bag"

(C)

ISOLATED FOR 24 HOURS IN OFFICE, SCHOOL, CAR OR EMERGENCY EVACUATION



Learn more here

- ✓ Cell Phone, charger, power bank
- ✓ Emergency Contact List
- ✓ Bottled Water
- ✓ Energy/Protein bars
- ✓ Individual First Aid Kit / RX Medications
- ✓ Exam gloves and facemask
- ✓ Reflective Foil Blanket
- ✓ Hand Warmers
- ✓ Flashlight, Headlamp or Glow Sticks
- ✓ Whistle
- ✓ Pocket knife or Multi-tool
- ✓ Poncho/Rain Jacket
- ✓ Extra Clothes (layering) in winter
- ✓ Comfortable walking shoes
- ✓ Cash
- ✓ Road Map



Vehicle Emergency Kit



- Winterize your vehicle <u>before</u> the first snow storm
- Keep your gas tank at least half full
- Every vehicle should have an emergency supply kit
 - Check kits every six months, replace expired items



Winter Driving Tips





TAKE IT SLOV

- Check the forecast before traveling. In a winter weather warning, avoid any travel.
- Clear your vehicle windows and roof before leaving.
- Stay alert. Keep a close eye on road conditions, which can change rapidly.
- Drive slower than normal and leave more room between you and surrounding vehicles.
- Do not use cruise control, brake quickly, or make sharp turns.
- Don't crowd the plow. The road behind an active plow is safer to drive on.
- Always wear your seatbelt and ensure everyone in your vehicle does the same.
 Make sure young children are in car seats.
- Winter driving is already dangerous. Don't text or make phone calls, speed, or drive under the influence of drugs or alcohol.
- In an accident, pull your vehicle off the road and use hazard flashers, flares, or reflectors to warn other drivers. Dial 911, and wait for the police to arrive.

Learn more **here**





Winter Pet Preparedness



- Bring your pets inside in winter storms or temps below 32F
- Per County Code, during Severe Weather Emergencies and Alerts, the County will issue a Severe Weather Animal Alert when temperatures reach 32 degrees. Any dog left unattended outside must have:
 - A dog house, with no interior metal surfaces, that protects the animal against wind, snow, and cold that is raised at least 2 inches off the ground;
 - Dry bedding or resting board inside the dog house; and
 - Fresh, clean, and drinkable non-frozen water at all times in a non-tip bowl
- Salt and chemicals used to melt ice/snow can irritate a pet's paws and mouth
- Antifreeze is a deadly poison

Learn more **here**



DPW Winter Storm Information



- EMERGENCIES: 9-1-1
- Department of Public Works Highways Bureau
 - Snow Information: https://www.aacounty.org/public-works/highways/snow-removal
 - Snow Plow Tracker: https://citizeninsights.geotab.com/#/aacosnowremovalstatus
- Snowfall up to 4" or general road issues
 - Northern District Roads: 410-222-6120
 - Central District Roads: 410-222-7940
 - Southern District Roads: 410-222-1933
- Snowfall over 4" or major ice storms
 - County Emergency Operations Center: 410-222-0600 (shelter, transportation, non-emergency assistance)
 - DPW Storm Center: 410-222-4040







When the Power Goes Out

Notify BGE of neighborhood outages: 877-888-2222 ww.bge.com/OUTAGE

Use flashlights (or battery powered lanterns) with extra batteries

Charge cell phones and a radio with rechargeable batteries

Refrigerators/freezers at maximum cold; keep doors closed

Plan ahead for electrically-powered medical equipment

Never burn charcoal, use gasoline machinery, or propane-powered stoves your home

Home Generator: properly installed, fueled, located in an area safe to operate





After the Storm

To the state of th

- Confirm that you and family members are safe
- Don't travel unless absolutely necessary
- Use extreme caution on icy sidewalks/driveways
- Check on neighbors, especially older adults
- Check for downed trees, treat downed power lines as energized
- * Assess property damage. Take photos for insurance claim
- # If you suspect structural damage, find shelter elsewhere
- ★ If power has been down, check refrigerated food for spoilage if in doubt, throw it out!
- ☼ Do not shovel snow if you have a chronic illness. Take frequent breaks.
- * Know how to safely use chain saws for downed trees
- * Park in your driveway, keep the curb clear for snow plows
- Expect to be self-sufficient for up to 3 days







Get Involved



Here are some ways to get involved in community preparedness:

- Participate in community meetings
- Include family, friends, or neighbors in your emergency plans and practice together
- Check on vulnerable neighbors
- Take a First Aid, CPR/AED, or Stop the Bleed Class
- Request a Community (or House of Worship) Emergency Planning discussion from OEM
- Train with the Anne Arundel County & Annapolis Community Emergency Response Team (AAA CERT)
- Volunteer
- Stay situationally aware. If you SEE SOMETHING...SAY SOMETHING! Call 9-1-1
- Get a Covid Booster and a Flu Shot
- Set the example!











Create Your Own Family Emergency Plan

- ...
 - My Guide to Emergency Preparedness

"In Case of Emergency"

PATAL ARUNDEL COUNTY

Create a personalized emergency preparedness plan for you and your family based on your specific needs.

Courtesy of the Anne Arundel County
Office of Emergency Management

English

Spanish

Korean

Click here





Please help us improve program delivery!



Scan this QR Code for a simple presentation evaluation or click HERE







QUESTIONS?

Anne Arundel County Office of Emergency Management www.aacounty.org/OEM

oemoutreach@aacounty.org 410-222-0600

